ADC AD-330

30-lb x 2 Capacity Coin Dryer

Standard Features:

- 30-lb. x 2 capacity
- 10.1 cu. ft. volume per pocket
- 68,000 btu/hr heat input, 400 cfm. airflow per pocket
- 100% Axial airflow
- Steel door with gasketless glass
- 6" Diameter vent connection per pocket
- 1/2" gas connection per pocket
- Independent electrical connections for each tumbler
- Only 43-7/8" deep for gas and electric
- Single coin drop
- Front serviceable
- Fits through a standard 36" door
- Available in gas, steam and electric heat

Optional Features:

- Stainless Steel Front, Cabinet & Basket
- S.A.F.E. (Sensor Activated Fire Extinguishing System)



AD-330 Coin Stack Dryer

()

Why Purchase ADC AD-330?

Engineer Driven Design That is Built to Last

Our dryers showcase ADC's engineer-driven approach to design. Bearings are permanently lubricated on the motor and drive system. There are no chains used at ADC; rather, we use V-belts and pulleys for smooth, quiet, and trouble free operation. Our dryer cabinets are electrostatically powder-painted inside and out then baked at 420-degrees fahrenheit before final assembly - ensuring the hardest surface and the longest lasting finish in the industry.

۲

Component Accessibility

The AD-330 is a dual pocket dryer that offers 98% component accessibility from the front of the tumbler. This feature allows the dryer to be placed against the wall without concern for regular rear maintenance. The AD-330 has a large lightweight lint drawer that is accessible and easy to clean -- only requiring cleaning once a day. It's fine, stainless steel lint screen is standard.

Rugged Steel Door with Gasketless Door Glass

Our dryer doors are one solid piece of steel with gasketless glass. This eliminates the issue of glass falling out due to wear and tear on rubber gaskets that some manufacturers use to secure their glass. The security and durability that gasketless glass provides is essential to a successful laundromat operation.

۲

Easy-to-Read, Multilingual Controls

We were the first to bring computer operated dryers to the market and today we continue to be a leader in applying technology to dryer operation. Our years of experience along with our accessible design, easy-to-read LCD screens and our user friendly multilingual interface positions ADC as the pioneer in the laundry industry.

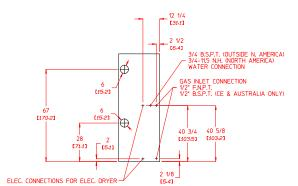
Your local ADC independent authorized distributor



www.adclaundry.com

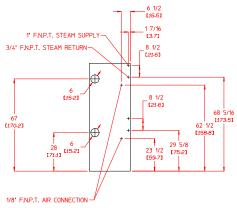
ADC AD-330

AD-330 S	pecifications
Tumbler Capacity (dry weight)	30 lbs. (13.60 kg) x 2
Tumbler Diameter	27-1/4" (69.2 cm)
Tumbler Depth	30″ (76.2 cm)
Tumbler Volume	10.1 cu ft (286.0 L)
Tumbler/Drive Motor	1/3 hp (0.25 kW)
Blower/Fan Motor	N/A
Door Opening (diameter)	21-1/2" (54.6 cm)
Door Sill Height (top pocket/bottom pocket)	52-3/8" (133.033 cm) 14-1/4" (36.195 cm)
S.A.F.E. Water Connection	3/4" (11.5 NH) F.N.P.T. 3/4" B.S.P.T. (outside North America)
Dryers per 20'/40' Container	14/28
Dryers per 48'/53'Truck	34/36
Width	29-3/4" (75.57 cm)
Depth Gas & Ele St	ctric 43-7/8" (111.43 cm) eeam 48-15/16" (124.3 cm)
Height	78-1/4″ (198.8 cm)
J	0 Hz 400 cfm (11.33 cmm) 0 Hz 333 cfm (9.44 cmm)
Exhaust Connection	6" (15.24 cm)
GAS MODEL: Voltage Avai Approx. Ne Approx. Shij Heat Input (per po Inlet Pipe Connec	t Wt. 793 lbs (359.7 kg) b Wt. 860 lbs (390.1 kg) cket) 68,000 btu/hr (17,135 kcal/hr)
ELECTRIC MODEL: Oven Size per pocket kW Btu/hr (kcal/hr) 15 51,228 (12,910) Voltage Avai Approx. Ne Approx. Ship	t Wt. 793 lbs (359.7 kg)
STEAM MODEL: * Voltage Avai Approx. Ne Approx. Ship Steam Consumption (per po Operating Steam Pres Compressed Air Connee Compressed Air Vol Boiler Horsepower (per po Supply Connee Return Connee	t Wt. 837 lbs (379.7 kg) b Wt. 884 lbs (401.0 kg) cket) 101 lbs/hr (45.8 kg/hr) ssure 125 psi max. (8.6 bar) ction 1/8" F.N.P.T. ume 0.5 cfh (0.014 cmh) cket) 2.9 Bhp ction 1"F.N.P.T

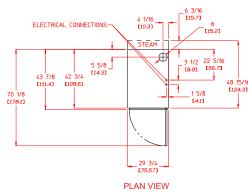


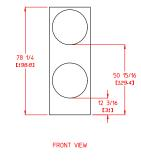
۲

REAR VIEW GAS & ELECTRIC



REAR VIEW (STEAM)





۲

Specifications in parentheses are metric equivalents. *Dryer must be provided with clean, dry and regulated 80 psi +/- 10 psi (5.51 bar +/- 0.69 bar) air supply.

۲

Electrical Specs are per pocket

Electrical Service Specifications								
SERVICE VOLTAGE	PHASE	WIRE SERVICE	APPROX A	CIRCUIT				
			60 Hz	50 Hz	BREAKER			
GAS & STEAM								
120	1ø	2	7.8		15			
208	1ø	2	4.8		15			
220	1ø	2	5.3	4.3	15			
230	1ø	2	5.1	4.3	15			
240	1ø	2	4.4	4.3	15			

6/22/12

Electrical Specs are per pocket

Electrical Service Specifications											
SERVICE PHASE		e WIRE	E Oven kW	APPROX AMP DRAW		CIRCUIT					
VOLTAGE	AGE FRASE SERVICE	60 Hz		50 Hz	BREAKER						
	ELECTRIC										
SINGLE PHASE HEAT SINGLE PHASE MOTOR											
208	1ø	2	15	77		100					
220	1ø	2	13	65		90					
240	1ø	2	15	67	67	90					
THREE PHASE HEAT SINGLE PHASE MOTOR											
208	3ø	3	15	47		60					
220	3ø	3	13	40	38	50					
240	3ø	3	15	42	40	60					
380	3ø	4*	13		24	40					
416	3ø	4*	15		25	40					
480	3ø	3ø	15	41		60					

/16



P/N 451025 Rev. 10/3/13

88 Currant Road Fall River, MA 02720-4781 • 508.678.9000 • Fax: 508.678.9447 • Email: sales@amdry.com

www.adclaundry.com

۲